## **Aviva Pension**

## Stewardship Managed FP

June 2020



This factsheet is for information only and has been written assuming you are familiar with investment terminology. It has been provided to help you understand how the fund is invested and performing. It should not be used for making investment decisions. Please contact your adviser for further explanation or advice if you want to know if this fund is, or remains, appropriate for you. Please select this link for explanations of factsheet content. **Guide** to fund factsheets

Please be aware that the value of investments can fall as well as rise and is not guaranteed, which means you may get back less than what was invested.

#### **Fund aim**

The fund aims to provide exposure to a diversified portfolio of ethically screened assets in order to generate capital growth and income. The ethical screening criteria of the fund will mean that its investments are more restricted than a non-ethical fund. The fund may invest in UK and international equities, bonds, warrants, money market instruments and short-term bonds. The fund may invest directly or indirectly. For more information about our Stewardship philosophy please visit https://www.aviva.co.uk/retirement/fund-centre/stewardship/

#### **Fund facts**

#### As at 31/05/2020

#### Risk rating

Fund Size	£867.38m
Launch date	10/09/1999
Sector	Mixed Investment 40-85% Shares
Benchmark	Composite
SEDOL	B00GX86

Funds typically investing in a mix of assets with the potential for better long-term returns than lower risk funds. There is a greater risk that the value of your investment could fall.

The benchmark for this fund is 70% MSCI World, 30% IBOXX UK Sterling Non-Gilts All Maturities.

#### **Risk warnings**

These highlight the risks this fund can be exposed to at any given time. Definitions of these risks can be found on the last page.

A - General	Yes
B - Foreign Exchange Risk	Yes
C - Emerging Markets	Yes
D - Smaller Companies	Yes
E - Fixed Interest	Yes
F - Derivatives	No
G - Cash/Money Market Funds	No
H - Property Funds	No
I - High Yield Bonds	No
J - Reinsured Funds	No

#### Find out more

Web: www.aviva.co.uk App: MyAviva

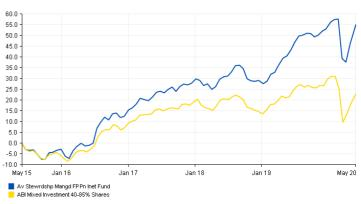
Past performance is not a guide to future performance. Performance information has been calculated with income reinvested and is net of all charges. Figures quoted below are based on units which contain an Annual Management Charge (AMC) of 0.4% and Additional Expenses of 0% which gives a total fund charge of 0.4%. These charges may or may not be the same as your policy. Further information on the AMC and Additional Expenses can be found on page 4. For the actual charges you will pay please see your product literature.

# Discrete annual performance to last quarter end

	31/03/15 To 31/03/16	31/03/16 To 31/03/17	31/03/17 To 31/03/18	31/03/18 To 31/03/19	31/03/19 To 31/03/20
Fund (%)	-1.47	23.00	2.29	8.62	1.98
Sector Average (%)	-2.95	17.94	0.76	4.45	-6.97
Quartile rank within sector	1	1	1	1	1

Source: FE performance data up to 31/03/2020, bid to bid, net income invested

### Percentage growth



Powered by data from FE

## Cumulative performance to last month end

	1Yr	3Yr	5Yr	10Yr
Fund (%)	9.73	25.52	55.02	145.43
Sector Average (%)	1.58	6.13	22.94	83.08
Quartile rank within sector	1	1	1	1

Source: FE performance data up to 31/05/2020, bid to bid, net income invested

Source: MSCI. The MSCI information may only be used for your internal use, may not be reproduced or redisseminated in any form and may not be used as a basis for or a component of any financial instruments or products or indices. None of the MSCI information is intended to constitute investment advice or a recommendation to make (or refrain from making) any kind of investment decision and may not be relied on as such. Historical data and analysis should not be taken as an indication or guarantee of any future performance analysis, forecast or prediction. The MSCI information is provided on an "as is" basis and the user of this information assumes the entire risk of any use made of this information. MSCI, each of its affiliates and each other person involved in or related to compiling, computing or creating any MSCI information (collectively, the "MSCI Parties") expressly disclaims all warranties (including, without limitation, any warranties of originality, accuracy, completeness, timeliness, non-infringement, merchantability and fitness for a particular purpose) with respect to this information. Without limiting any of the foregoing, in no event shall any MSCI Party have any liability for any direct, indirect, special, incidental, punitive, consequential (including, without limitation, lost profits) or any other damages. (www.msci.com)

#### Find out more

Web: www.aviva.co.uk App: MyAviva

#### **Asset allocation**



As at 31/05/2020

Please note there may be instances where allocations do not total 100% due to the rounding of the figures used to compile these breakdowns. There may also be instances where a negative weighting is shown in the breakdown in order to accurately reflect a fund's holdings. This is usually associated with a cash holding, where a fund may be awaiting completion of outstanding transactions that affect this weighting in the short term. A high cash percentage can be due to the use of derivatives within the fund and cash is held to back the derivative.

#### Top 10 funds


Aviva Investors Funds ACS Stewardship International Equity PB	70.6%
Aviva Investors Funds ACS Stewardship Fixed Interest PB	29.5%
As at 31/05/2020.	

### Top 10 holdings

ALPHABET INC	4.0%
MICROSOFT CORP	3.2%
FIDELITY NATIONAL INFO SERVICES INC	3.0%
ARCH CAPITAL GROUP LTD	3.0%
UNITEDHEALTH GROUP INC	2.7%
HOME DEPOT INC	2.5%
NOVARTIS AG	2.4%
MEDTRONIC	2.4%
LONZA GROUP AG	2.2%
FIRST REPUBLIC BANK/SAN FRANCISCO CA	2.1%

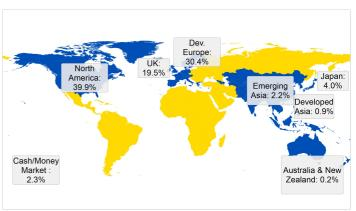
As at 31/05/2020

## Credit quality of fixed income holdings



As at 31/05/2020

## Geographic regional allocation



As at 31/05/2020

#### Find out more

Web: www.aviva.co.uk App: MyAviva

### **Risk warnings**

#### A - General

**Investment is not guaranteed:** The value of an investment is not guaranteed and can go down as well as up. You could get back less than you have paid in.

**Specialist funds:** Some funds invest only in a specific or limited range of sectors and this will be set out in the fund's aim. These funds may carry more risk than funds that can invest across a broader range or a variety of sectors.

**Suspend trading:** Fund managers often have the ability, in certain circumstances, to suspend trading in their funds for as long as necessary. When this occurs, we will need to delay the 'cashing in' or switching of units in the relevant fund. You may not be able to access your money during this period.

**Derivatives:** Derivatives are financial contracts whose value is based on the prices of other assets. Most funds can invest in derivatives for the purpose of managing the fund more efficiently or reducing risk. Some funds also use derivatives to increase potential returns, known as 'speculation'. For those funds we apply an additional risk warning (see Risk F).

- **B Foreign Exchange Risk:** When funds invest in overseas assets the value will go up and down in line with movements in exchange rates as well as the changes in value of the fund's holdings.
- C Emerging Markets: Where a fund invests in emerging markets, its value is likely to move up and down by large amounts and more frequently than one that invests in developed markets. These markets may not be as strictly regulated and securities may be harder to buy and sell than those in more developed markets. These markets may also be politically unstable which can result in the fund carrying more risk.
- **D Smaller Companies:** Where a fund invests in the shares of smaller companies, its value is likely to move up and down by large amounts and more frequently than one that invests in larger company shares. The shares can also be more difficult to buy and sell, so smaller companies funds can carry more risk.
- **E Fixed Interest:** Where a fund invests in fixed interest securities, such as company, government, index-linked or convertible bonds, changes in interest rates or inflation can contribute to the value of the investment going up or down. For example, if interest rates rise, the value is likely to fall.

- **F Derivatives:** Derivatives are financial contracts whose value is based on the prices of other assets. The fund invests in derivatives as part of its investment strategy, over and above their use for managing the fund more efficiently. Under certain circumstances, derivatives can result in large movements in the value of the fund and increase the risk profile, compared to a fund that only invests in, for example, equities. The fund may also be exposed to the risk that the company issuing the derivative may not honour their obligations, which could lead to losses.
- **G Cash/Money Market Funds:** These are different to cash deposit accounts and their value can fall. Also, in a low interest rate environment the product or fund charges may be greater than the return, so you could get back less than you have paid in.
- **H Property Funds:** The fund invests substantially in property funds, property shares or direct property. You should bear in mind that
- Properties are not always readily saleable and this can lead to times in which clients are unable to 'cash in' or switch part or all of their holding and you may not be able to access your money during this time
- Property valuations are made by independent valuers, but are ultimately subjective and a matter of judgement
- Property transaction costs are high due to legal costs, valuations and stamp duty, which will affect the fund's returns.
- I High Yield Bonds: The fund invests in high yield (non-investment grade) bonds. Non-investment grade bonds carry a higher risk that the issuer may not be able to pay interest or return capital. In addition, economic conditions and interest rate movements will have a greater effect on their price. There may be times when these bonds are not easy to buy and sell. In exceptional circumstances, we may need to delay the 'cashing in' or switching of units in the fund and you may not be able to access your money during this period.
- **J Reinsured Funds:** Where a fund invests in an underlying fund operated by another insurance company through a reinsurance agreement, if the other insurance company were to become insolvent, you could lose some or all of the value of your investment in this fund.

## **Charges explained**

**Annual Management Charge (AMC)** – the annual fee, expressed as a percentage, which is charged by the product provider. This covers both the costs of running the fund and any product charges which may be applicable.

Additional Expenses – charged by the fund managers to cover expenses, such as fees to auditors, trustees and valuers. The value is an indicative figure, which is reviewed regularly and can change. Additional expenses are added to the AMC to give the total fund charge. For full details of your policy charges please contact our customer services helpline or refer to our website at www.aviva.co.uk